

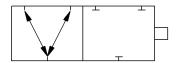
Phone: 320-743-2276

Email: CustomerService@Doering.com

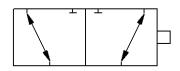
Web: www.doering.com

# **MSL- Selector Hydraulic Valve 3 Way**

### **Functional Symbol:**

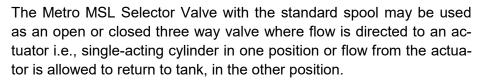


Single Selector float



Single Selector Standard

# Description:



This valve may also be used as a three way valve where inlet flow is directed to either of the two ports.

#### Operation:

The standard spool has an open crossover so, as the spool is being shifted, one outlet port begins to close and the other outlet port begins to open.

A closed crossover spool, as the spool is being shifted, flow is not allowed to crossover between outlet ports because flow is closed to the outlet ports for a moment while shifting.

An float spool where all ports are either open to each other or closed to each other. This option is designed to allow cylinders to float or motors to freewheel in such equipment as snowplows, combine headers, mower attachments, etc.

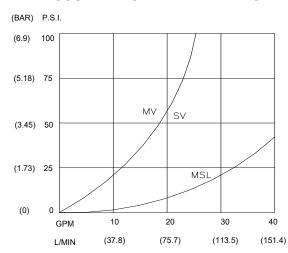
#### Features:

- Easy to Mount
- Chrome Plated Spool, for long life
- High-Tensile Cast Iron Body
- Knob/ handle/ Pilot Options

#### Specification:

Flow Capacity	Pressure Rating	Temperature Range	Weight
40 GPM	3000 PSI	-22° to + 194° F	7 LBS. 8 0Z.
75 (L/MIN)	(207 Bar)	-30° to + 90° C	3. 40 KG.

#### PRESSURE DROP CHARACTERISTICS





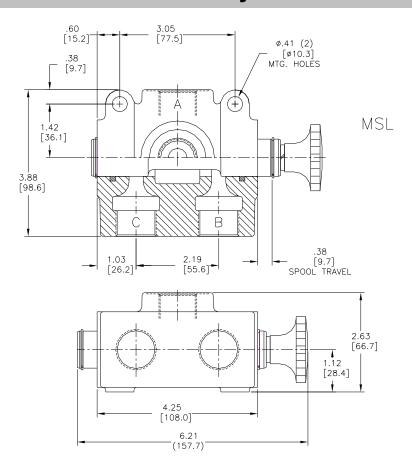
Phone: 320-743-2276

Email: CustomerService@Doering.com

Web: www.doering.com

# **MSL- Selector Hydraulic Valve 3 Way**

#### Technical:



#### **Installation Examples:**

Hydraulic Circuit- Selector Valve w Optional Float Spool

### **Ordering Instructions:**

